CHAPTER 26

TmNSDataMessage Transfer Protocol

Acron	yms		26-iii
Chapt	ter 26.	TmNSDataMessage Transfer Protocol	
26.1 26.2		al Channel Characteristics	
26	.2.1 .2.2 .2.3	Network Transport Characteristics Message List Time Range	
26.3	Metad	ata-Defined Application Data Transfer	
	.3.1 .3.2	Latency/Throughput Critical (LTC) Delivery Protocol LTC Delivery Protocol Data Channel (LTCDataChannel)	
26.4	Reque	st-Defined Application Data Transfer	
26 26	.4.1 .4.2 .4.3 .4.4	Real Time Streaming Protocol (RTSP)-based Control Channel (<i>RTSPControlChannel</i>) RTSP-Based Data Channel (<i>RTSPDataChannel</i>) Reliability Critical (RC) Delivery Protocol Request-Defined Data Channel	
26.5		<i>DataMessage</i> Transfer Rules	
26 26	.5.1 .5.2 .5.3 .5.4	Sequence Numbering Convention Timestamp Convention TmNSDataMessage Fragmentation Generating <i>TmNSDataMessages</i> from Other <i>TmNSDataMessages</i> Convention	
Apper	ndix 26-	-A. Citations	A-1

List of Figures

Figure 26-1.	Unicast DataChannel	26-1
Figure 26-2.	Multicast or Broadcast DataChannel	26-1
Figure 26-3.	Request-Defined Data Channel	26-2

List of Tables

Table 26-1.	Required RTSP Header	. 26-	-4
-------------	----------------------	-------	----

This page intentionally left blank.

Acronyms

DSCP IP LTC MDL	Differentiated Services Code Point Internet Protocol Latency/Throughput Critical Metadata Description Language
РТР	Precision Time Protocol
RFC	Request for Comment
RTSP	Real Time Streaming Protocol
SMPTE	Society of Motion Picture and Television Engineers
TCP	Transmission Control Protocol
TmNS	Telemetry Network Standard
UDP	User Datagram Protocol
URI	uniform resource indicator

This page intentionally left blank.

CHAPTER 26

TmNSDataMessage Transfer Protocol

26.1 General

This chapter defines how Telemetry Network Standard (TmNS)-specific data (*TmNSDataMessages*) are transferred between applications. A *DataSource* shall transmit *TmNSDataMessages* and a *DataSink* shall receive *TmNSDataMessages*. A *DataChannel* identifies a logical network connection used to transfer *TmNSDataMessages* between a *DataSource* and *DataSink*.

A unicast *DataChannel* is a logical network connection between a single *DataSource* and a single *DataSink*, as shown in Figure 26-1.



Figure 26-1. Unicast DataChannel

A multicast or broadcast *DataChannel* is a logical network connection between a single *DataSource* and one or more *DataSinks*, as shown in Figure 26-2.




Figure 26-2. Multicast or Broadcast DataChannel

This document describes how *DataChannels* are allocated and managed via application data transfer resources. <u>Chapter 25</u> defines the associated management resources. <u>Chapter 21</u> Appendix 21-B describes the bit numbering, bit ordering, and byte ordering conventions used in this chapter.

A *DataChannel* may be established by submitting a *ResourceRequest* to specific application data transfer resources or via metadata (i.e., described in a Metadata Description Language [MDL] instance document).

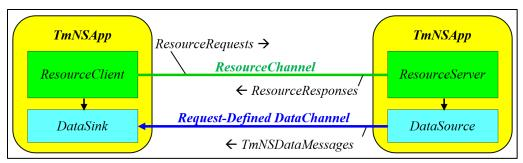


Figure 26-3. Request-Defined Data Channel

26.2 Data Channel Characteristics

The following information describes a *DataChannel*:

- Network Transport Characteristics
- Message List
- Time Range

26.2.1 Network Transport Characteristics

TmNSDataMessages shall be transported using either the User Data Protocol (UDP) or the Transmission Control Protocol (TCP). A *DataChannel* shall support a single Differentiated Services Code Point (DSCP) assignment as specified in the Quality of Service section of <u>Chapter</u> <u>22</u>.

For a metadata-defined *DataChannel*, the network transport characteristics are specified in an MDL instance document. See Section 26.3 for more information.

For a request-defined *DataChannel*, the network transport characteristics are included in the *ResourceRequest*. See Section 26.4 for more information.

26.2.1.1 UDP DataChannel

All UDP-capable DataSources:

- shall support sending *TmNSDataMessages* via UDP/Internet Protocol (IP) multicast, as specified in <u>Chapter 22</u>;
- should support sending *TmNSDataMessages* via UDP/IP unicast or broadcast, as specified in <u>Chapter 22</u>;
- shall send one complete *TmNSDataMessage* or *TmNSDataMessage* fragment per UDP datagram.



It is anticipated that a future version of this chapter may allow for multiple *TmNSDataMessages* to be delivered in a single UDP datagram.

All UDP-capable DataSinks:

• shall support receiving *TmNSDataMessages* via UDP/IP multicast, as specified in <u>Chapter 22</u>;

• should support receiving *TmNSDataMessages* via UDP/IP unicast or broadcast, as specified in <u>Chapter 22</u>.

26.2.1.2 TCP DataChannel

All TCP-capable *DataSources* shall support sending *TmNSDataMessages* via TCP/IP, as specified in <u>Chapter 22</u>.

All TCP-capable *DataSinks* shall support receiving *TmNSDataMessages* via TCP/IP, as specified in <u>Chapter 22</u>.

26.2.2 Message List

A *TmNSDataMessage* List nominally contains a list of *MessageDefinitionIDs* and identifies which *TmNSDataMessages* shall be transported across the *DataChannel*.

For a request-defined *DataChannel*, the *TmNSDataMessage* list is included in the *ResourceRequest*.

For a metadata-defined *DataChannel*, the *TmNSDataMessage* list is defined in an MDL instance document. See Section 26.3 for more information.

26.2.3 <u>Time Range</u>

A time range is comprised of a start time and end time where each time specifies one of the following:

- Past time: associated with retrieving data with timestamps before the current time;
- Present time: associated with current acquisition (e.g., live) data;
- Future time: associated with future acquisition data.

For a request-defined *DataChannel*, the time range shall be included in the *ResourceRequest*. Time ranges with various combinations of past, present, and future time are supported provided the end time is greater than the start time.

26.3 Metadata-Defined Application Data Transfer

Metadata-defined Application Data Transfer refers to the *TmNS*-specific application-level method of delivering *TmNSDataMessages* using an MDL instance document to specify *DataChannel* characteristics.

Metadata-defined *DataChannels* are opened at *TmNSApp* startup/reconfiguration and remain open indefinitely.

26.3.1 Latency/Throughput Critical (LTC) Delivery Protocol

The LTC Delivery Protocol is the *TmNS*-specific application-level method of delivering *TmNSDataMessages* via UDP.

26.3.2 LTC Delivery Protocol Data Channel (LTCDataChannel)

LTCDataSources and LTCDataSinks shall support UDP Data Channels as defined in Subsection 26.2.1.1

LTCDataSources shall transport *TmNSDataMessages* using the UDP destination address and port determined by the following descending order of precedence.

- 1. The address and port associated with the *MDID* of the delivered *TmNSDataMessage* in the MDL instance document. If only the address is available, the default port is port 55555.
- 2. The broadcast IP address and port 55555.

LTCDataSources and *LTCDataSinks* shall comply with the standard *TmNSDataMessage* structure and mechanisms as specified in <u>Chapter 24</u>.

26.4 Request-Defined Application Data Transfer

Request-defined Application Data Transfer refers to the *TmNS*-specific application-level method of delivering *TmNSDataMessages* via a *ResourceClient's* data request (*DataRequest*).

26.4.1 <u>Real Time Streaming Protocol (RTSP)-based Control Channel (RTSPControlChannel)</u>

DataSources and DataSinks (referred to as RTSPDataSources and RTSPDataSinks respectively) using the RTSPControlChannel shall exchange control commands and parameters using RTSP, as specified in Request for Comment (RFC) 2326.¹

RTSPDataSources and RTSPDataSinks shall transport RTSP commands in the RTSPControlChannel using TCP.

The *RTSPDataSink* shall act as the RTSP client and the *RTSPDataSource* shall act as the RTSP server.

The RTSP server shall listen for a TCP connection on the TCP port specified in the **ListeningPort** element under the **TmNSRCDataSource** element in the MDL instance document. If no port is specified, then port 55554 shall be used.

The RTSP client shall establish an *RTSPControlChannel* using the TCP port specified in the **ListeningPort** element under the selected **TmNSRCDataSource** element in the MDL instance document. If no port is specified, then port 55554 shall be used.

The *RTSPControlChannel* shall use the same DSCP in both directions based on the DSCP selected at origination of the *RTSPControlChannel* by the *RTSPDataSink*.

When an *RTSPDataSource* cannot perform in the manner specified in this standard, the *RTSPDataSource* shall issue the appropriate error Status-Code specified in RFC 2326.

An *RTSPDataSource* shall return all *TmNSDataMessages* that match a particular *TmNS_Request_Defined_URI* request and shall include an End of Data Indication (see Subsection <u>26.4.2.2</u>).

The *RTSPControlChannel* shall support the following RTSP commands: "OPTIONS" "SETUP," "TEARDOWN," "PLAY," and "PAUSE" methods. <u>Table 26-1</u> identifies the required RTSP headers for the mandatory RTSP methods.

Table 26-1. Required RTSP Header			
Header	Туре	Methods	Comment
Bandwidth	Request	PLAY	See Subsection $26.4.1.3$ for details.

¹ Internet Engineering Task Force. "Real Time Streaming Protocol (RTSP)." RFC 2326. Obsoleted by RFC 7826. April 1998. Retrieved 3 July 2019. Available at <u>https://datatracker.ietf.org/doc/rfc2326/</u>.

Connection	Request	ALL	Only applicable connection token is "close".
	Response		
CSeq	Request	ALL	
	Response		
Public	Response	OPTIONS	Only used in response to an OPTION request.
Range	Request	PLAY	See Subsection $26.4.1.2$ for details.
	Response		
Session	Request	PLAY,	
	Response	PAUSE,	
		TEARDOWN	
Speed	Request	PLAY	See Subsection $26.4.1.3$ for details.
Transport	Request	SETUP	See Subsection $26.4.1.1$ for details.
	Response		

All RTSP clients and servers may support additional RTSP commands and associated header fields as specified in Request for Comment (RFC) 2326.

26.4.1.1 Transport Header

The RTSP transport header shall be supported by *RTSPDataSources* and *RTSPDataSinks* using the *RTSPControlChannel*. The transport header indicates which transport protocol is to be used and configures its parameters, such as destination address, multicast time-to-live, and destination port. A transport request header field may contain a list of transport options acceptable to the client. Transport options are comma-separated, listed in order of preference. Parameters may be added to each transport option, separated by a semicolon. All *RTSPDataSources* and *RTSPDataSinks* shall support the following transport header parameters.

Transport	=	"Transport" ":" 1\#transport-spec
transport-spec	=	<pre>transport-protocol/profile[/lower-transport] *parameter</pre>
transport-protocol	=	"TMNS"
profile	=	"TMNSP"
lower-transport	=	"TCP" "UDP"
parameter	=	("unicast" "multicast")
		";" "destination" ["=" address]
		";" "ttl" "=" ttl
	Ì	";" "client port" "=" port ["-" port]
ttl	=	1*3(DIGIT)
port	=	1*5(DIGIT)
address	=	host

NOTE 🧥	This standard deviates from RFC 2326 (which states that a lower-		
	transport protocol of "TCP" results in interleaving user-request data		
alan	onto the <i>RTSPControlChannel</i>) by interpreting the lower-transport		
	protocol of "TCP" as requiring a separate TCP data channel (not an		
	interleaved control+data channel). See Subsection 26.4.2.		

26.4.1.2 Range Header

The following Precision Time Protocol (PTP) Time Range format shall be supported in the Range Header by *RTSPDataSources* and *RTSPDataSinks* using the *RTSPControlChannel*.

```
ptp-range = "ptp-clock" "=" ptp-startTime "-" [ ptp-endTime ]
ptp-startTime = "start" | "now" | TmNStimestamp*
ptp-endTime = "end" | "now" | TmNStimestamp*
```

*TmNStimestamp format is defined in <u>Chapter 22</u> Subsection 22.5.1.3.6.

The following rules shall be supported for the PTP time range.

- If a ptp-endTime is specified, then the ptp-endTime shall be greater than the ptp-startTime.
- A "start" constant shall be interpreted as the earliest MessageTimestamp of all available *TmNSDataMessages*.
 A "now" or "end" constant shall be interpreted as inclusive of the latest
 MessageTimestamp of all available *TmNSDataMessages* at the receipt of the

request.

- Not specifying a ptp-endTime or specifying a ptp-endTime that exceeds the latest **MessageTimestamp** of all available *TmNSDataMessages* results in the *RTSPDataSource* transmitting data from the ptp-startTime to the last available requested *TmNSDataMessage* and then continually transmitting received requested *TmNSDataMessages* until one of the following conditions occurs:
 - The ptp-endTime is specified and the MessageTimestamp of a received requested *TmNSDataMessage* is equal to or exceeds the specified ptpendTime;
 - A TEARDOWN is executed;
 - The TCP-based *RCDataChannel* is closed;

For all of the above conditions except the RCDataChannel closure, the RTSPDataSource shall transmit an End of Data Indication (see Subsection <u>26.4.2.2</u>) prior to closing the RCDataChannel.

- Requests with no ptp-endTime shall remain active until a TEARDOWN is executed.
- If no *TmNSDataMessages* are available, the *DataSource* shall return a status code of 412 ("Precondition Failed") except in the case where the ptp-startTime is set to "start" or "end" and the ptp-endTime is not set.
- If a time range specification does not satisfy the aforementioned rules, the *RTSPDataSource* shall return a status code of 457 ("Invalid Range").

To support *TmNSDataMessage's* native Message Timestamp format, *RTSPDataSources* and *RTSPDataSinks* implementing the *RTSPControlChannel* shall support the following modifications to RFC 2326, Section 12.29 ("Range"):

1. The PTP Time Range format shall be supported;

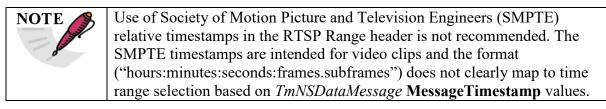
- 2. The Network Time Protocol and Universal Coordinated Time time range formats may be supported;
- 3. The "time=" option may be supported with the addition of the PTP time range format.

```
Range = "Range" ":" 1\#ranges-specifier
    [ ";" "time" "=" utc-time | TmNStimestamp<sup>1</sup> ]
ranges-specifier = npt-range | utc-range | smpte-range | ptp-range<sup>1</sup>
```

¹ Bold items are new; the remaining items are defined in RFC 2326.

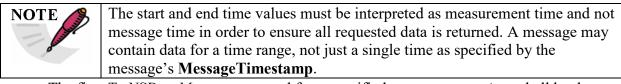
If the RTSP Range header is not specified, then data shall be supplied as though a "start" constant was given for the ptp-startTime, an "end" constant was given for the ptp-endTime, and no value for the "time" option was given.

The RTSP Range header represents only a request for a time range, and standard errors should be returned when requests cannot be serviced or in-progress connections fail.



The inclusiveness and exclusiveness of range intervals is specified in Section 12.29 of RFC 2326.

RTSPDataSources and *RTSPDataSinks* shall interpret ptp-startTime and ptpendTime values as measurement time, not as message time.



The first *TmNSDataMessage* returned for a specified ptp-startTime shall be the requested *TmNSDataMessage* with the latest **MessageTimestamp** that is less than or equal to the ptp-startTime.

If the ptp-startTime precedes the earliest available requested *TmNSDataMessage's* **MessageTimestamp**, the earliest requested *TmNSDataMessage* shall be the first *TmNSDataMessage* returned.

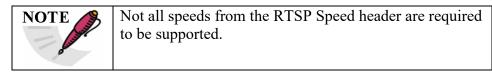
26.4.1.3 Bandwidth and Speed Headers

NOTE

The RTSP Speed header shall be supported by RTSPDataSources using the RTSPControlChannel.

The RTSP Speed header should be supported by RTSPDataSinks using the RTSPControlChannel.

For the RTSP Speed header, normal speed (1.0) shall be defined as the rate at which *TmNSDataMessage* MessageTimestamp values progress.



The RTSP Bandwidth header shall be supported by *RTSPDataSources* using the *RTSPControlChannel*.

The RTSP Bandwidth header should be supported by *RTSPDataSinks* using the *RTSPControlChannel*.

If the RTSP Speed and Bandwidth headers are not specified, then data shall be supplied as fast as possible, as regulated by the resources between the *RTSPDataSource* and the *RTSPDataSink*.

RTSPDataSinks shall not specify both the RTSP Speed and Bandwidth headers in the same request.

26.4.1.4 Request-Defined Uniform Resource Indicator (URI) Syntax

The RTSP methods used in the *RTSPControlChannel* shall use the *TmNS_Request_Defined_URI* to request specific data from an *RTSPDataSource*. The *TmNS_Request_Defined_URI* shall use the generic syntax for URIs as specified in <u>Chapter 22</u> as specialized below.

TmNS_Request_Defined_URI =

```
"rtsp://" TmNShost [ ":" TmNShostport ] "/" "TmNS" "/" TmNSversion "/"
[ TmNSlist "/" ] [ TmNSdestIP [ ":" TmNSdestport ] "/" ]
[ "-" TmNSplaybackopt "/" ] [ "-" TmNStimeopt "/" ]
[ "/" TmNSdeliveryDSCP ]
```

TmNShost	= TmNShostname TmNSIPv4address
TmNShostname	= *(TmNSdomainlabel ".") TmNStoplabel ["."]
TmNSdomainlabel	= TmNSalphanum TmNSalphanum *(TmNSalphanum "-") TmNSalphanum
TmNStoplabel	= ALPHA ALPHA *(TmNSalphanum "-") TmNSalphanum
TmNSIPv4address	= 1*DIGIT "." 1*DIGIT "." 1*DIGIT "." 1*DIGIT
TmNShostport	= 1*DIGIT
TmNSdeliveryDSCP	= 1*DIGIT
TmNSversion	= "1.0"
TmNSlist	= (1*TmNSmdidlist) (1*(TmNSpdidlist ">" TmNSdeliverymdid))
	(1*(TmNSmeasidlist ">" TmNSdeliverymdid "<" TmNSdeliverypdid))

```
TmNSmdidlist
                 = 1*( "&" TmNSmdid [ "-" TmNSmdid ] )
TmNSmdid
                 = 1*DIGIT
TmNSpdidlist
                 = 1*( TmNSmdidlist 1*( "@" TmNSpdid [ "-" TmNSpdid ] ) )
TmNSpdid
                 = 1*DIGIT
TmNSmeasidlist = 1*( TmNSpdidlist 1*( "#" TmNSmeasid ["-" TmNSmeasid ] ) )
TmNSmeasid
                 = 1*DIGIT
TmNSdestIP
                 = 1*DIGIT "." 1*DIGIT "." 1*DIGIT "." 1*DIGIT
TmNSdestport
                 = 1*DIGIT
TmNSdeliverymdid = 1*DIGIT
TmNSdeliverypdid = 1*DIGIT
TmNSplaybackopt = "l" | "p"; "l" = marked as live data in MessageFlags
                              ; "p" = marked as playback data in MessageFlags
                              ; default is "p" if not provided
                 = "o" | "c" ; "o" = original timestamps
TmNStimeopt
                              ; "c" = timestamps based on RTSPDataSource current time
                              ; default is "o" if not provided
             = ALPHA | DIGIT
TmNSalphanum
```

All numeric fields of the *TmNS Request Defined URI* shall be interpreted as decimal.

The **TmNShost** and optional **TmNShostport** values shall indicate the IPv4 address and port of the *RTSPDataSource*.

The optional **TmNSdeliveryDSCP** specifies the DSCP marking to which requested *TmNSDataMessages* shall be sent. If the **TmNSdeliveryDSCP** is not specified, the *RTSPDataSource* shall mark all delivered IP packages with the "Best Effort" marking.

A **TmNSlist** that contains a **TmNSmdidlist** shall indicate a *MessageDefinitionID* request type according to Subsection <u>26.4.1.5.1</u>. A request that does not include the **TmNSlist** shall indicate a *MessageDefinitionID* request for all *MessageDefinitionIDs*.

A **TmNSlist** that contains a **TmNSpdidlist** shall indicate a *PackageDefinitionID* request type according to Subsection <u>26.4.1.5.2</u>.

A **TmNSlist** that contains a **TmNSmeasidlist** shall indicate a *MeasurementID* request type according to Subsection 26.4.1.5.3.

TmNSmdid values separated by a "-" shall indicate a request for an inclusive range of *MDIDs* between the first and last **TmNSmdid** values specified.

TmNSpdid values separated by a "-" shall indicate a request for an inclusive range of *PDIDs* between the first and last **TmNSpdid** values specified.

TmNSmeasid values separated by a "-" shall indicate a request for an inclusive range of *MeasurementIDs* between the first and last **TmNSmeasid** values specified.

For all request types:

- If present, the TmNSdestIP ":" TmNSdestport value shall indicate the IPv4 address and port to which requested *TmNSDataMessages* shall be sent.
- If present, the TmNSplaybackopt value indicates:
 - The *PlaybackDataFlag* shall be set to 1'b0 when the value is "l";
 - The *PlaybackDataFlag* shall be set to 1'b1 when the value is "p";

If the TmNSplaybackopt is not present, the PlaybackDataFlag shall be set to 1'b0.

- If present, the **TmNStimeopt** value indicates:
 - The *TmNSDataMessage* Message Timestamps shall be the original timestamp when the value is "o"
 - The *TmNSDataMessage* Message Timestamps shall be based on the *RTSPDataSource's* current time when the value is "c"
 - If the **TmNStimeopt** is not present, the *TmNSDataMessage* Message Timestamps shall be the original timestamp.
- When requesting *Packages* without standard *PackageHeaders* to be delivered using *Packages* with standard *PackageHeaders*, the time expressed using the delivery **MessageTimestamp** and delivery *PackageTimeDelta* shall be equivalent to the time expressed by the requested **MessageTimestamp**.



As noted in RFC 2068², "servers should be cautious about depending on URI lengths above 255 bytes because some older client or proxy implementations may not properly support these lengths." The appropriate error status code specified in RFC 2326 for "Request-URI Too Large" is "414".

26.4.1.5 Request Types

RTSPDataSources shall return valid *TmNSDataMessages* based on the particular request type as described in the following sections.

If none of the requested *MessageDefinitionIDs* are defined in an *RCDataSource's RCDataSource* list, the *RCDataSource* shall return a status code of 412 ("Precondition Failed").

If no *TmNSDataMessages* are available on the *RTSPDataSource* for all requested *MessageDefinitionIDs*, the *RTSPDataSource* shall transmit an End of Data Indication (see Subsection <u>26.4.2.2</u>) prior to closing the *RCDataChannel*.



Since the *RTSPDataSource* returns ALL data that match its request criteria, it is possible that the combination of a particular request and data present at an *RTSPDataSource* will result in duplicate data being returned. The

² Internet Engineering Task Force. "Hypertext Transfer Protocol – HTTP/1.1." RFC 2068. Obsoleted by RFC 2616. January 1997. Retrieved 3 July 2019. Available at <u>https://datatracker.ietf.org/doc/rfc2068/</u>.

	possibility of this data duplication can be reduced or eliminated by
	generating a more specific request.

26.4.1.5.1 MessageDefinitionID Request (TmNSmdid)

RTSPDataSources processing a *MessageDefinitionID* request shall adhere to the following requirements.

- All *TmNSDataMessages* matching the requested *MessageDefinitionID(s)* within the timeframe specified shall be delivered.
- Delivered *TmNSDataMessages* shall be labeled with the original *MessageDefinitionID(s)*.
- The delivered *TmNSDataMessages* Message Timestamp value is governed by the presence or absence of the **TmNStimeopt** value in the *TmNS_Request_Defined_URI*.
- Delivered *TmNSDataMessages* shall retain the **ApplicationDefinedFields**, **MessageFlags**, and **StatusFlags** fields from the original *TmNSDataMessages*.

26.4.1.5.2 PackageDefinitionID Request (TmNSpdid)

RTSPDataSources processing a *PackageDefinitionID* request shall adhere to the following requirements.

- Valid *TmNSDataMessages* shall be delivered containing the original *Packages* matching the requested *PackageDefinitionID(s)*. Instances of the *Packages* to be delivered may be refined through the specification of *MessageDefinitionIDs*; otherwise, ALL instances of the *Packages* within the timeframe specified shall be delivered.
- Delivered *TmNSDataMessages* shall be labeled with the *MessageDefinitionID* set to the value specified in **TmNSdeliverymdid**.
- Delivered *TmNSDataMessages* shall follow the requirements in Subsection <u>26.5.4</u> for handling *MessageFlags* fields.
- Any *ApplicationDefinedFields* in the delivered *TmNSDataMessages* shall indicate conditions on the *RTSPDataSource* delivering the *TmNSDataMessages*, not the original *RTSPDataSource*.

26.4.1.5.2.1 *PackageDefinitionID* Request Standard PackageHeader Handling *RTSPDataSources* processing a *PackageDefinitionID* request shall deliver all requested *Packages* from original *Packages* that use the standard *PackageHeader*.

26.4.1.5.2.2 *PackageDefinitionID* Request Non-Standard PackageHeader Handling *RTSPDataSources* processing a *PackageDefinitionID* request and that support extraction from *Packages* that do not use the standard *PackageHeader* shall deliver all requested *Packages* from original *Packages* that do not use the standard *PackageHeader*.

26.4.1.5.3 MeasurementID Request (TmNSmeasid)

RTSPDataSources processing a *MeasurementID* request shall adhere to the following requirements.

• Valid *TmNSDataMessages* shall be delivered containing *Packages* with the *MeasurementData* matching the requested *MeasurementID(s)*. Instances of the

MeasurementData to be delivered may be refined through the specification of *MessageDefinitionIDs* and/or *PackageDefinitionIDs*; otherwise, ALL instances of *MeasurementData* within the timeframe specified shall be delivered.

- Delivered *TmNSDataMessages* shall be labeled with the *MessageDefinitionID* field in the *TmNSDataMessageHeader* set to the value specified in **TmNSdeliverymdid**.
- Delivered *TmNSDataMessages* shall contain *Packages* according to the *PackageDefinition* corresponding to the **TmNSdeliverypdid**.
- Delivered *TmNSDataMessages* shall follow the requirements in Subsection <u>26.5.4</u> for handling **MessageFlags** fields.
- Any **ApplicationDefinedFields** in the delivered *TmNSDataMessages* shall indicate conditions on the *RTSPDataSource* delivering the *TmNSDataMessages*, not the original *RTSPDataSource*.
- A requested *Package* containing the requested *MeasurementData* shall have one and only one corresponding delivery *Package*.

26.4.1.5.3.1 MeasurementID Request Standard PackageHeader Handling

RTSPDataSources processing a *MeasurementID* request shall adhere to the following requirements.

- The *RTSPDataSource* shall deliver all requested *MeasurementData* from original *Packages* that use the standard *PackageHeader*.
- For each original *Package* that uses the standard *PackageHeader*, the corresponding *Package* in the delivered *TmNSDataMessage* shall have a *Package Time* equal to the *Package Time* of the original *Package* according to the *PackageDefinition* corresponding to the **TmNSdeliverypdid**.

26.4.1.5.3.2 MeasurementID Request Non-Standard PackageHeader Handling *RTSPDataSources* processing a *MeasurementID* request and that support extraction from *Packages* that do not use the standard *PackageHeader* shall adhere to the following requirements.

- The *RTSPDataSource* may deliver some or all requested *MeasurementData* from original *Packages* that do not use the standard *PackageHeader*.
- For each original *Package* that does not use the standard *PackageHeader*, the corresponding *Package* in the delivered *TmNSDataMessage* shall have a *Package Time* equal to the *Message Time* of the original *Package* according to the *PackageDefinition* corresponding to the **TmNSdeliverypdid**.



A more accurate timestamp can be used through a custom *PackageHeader* if one is available; however, interoperability should still be maintained without the use of a custom *PackageHeader* timestamp.

26.4.2 <u>RTSP-Based Data Channel (*RTSPDataChannel*)</u>

The operation of the *RTSPDataChannel* shall be controlled by the *RTSPControlChannel* as specified in Subsection <u>26.4.1</u>. The *RTSPDataChannel* transport protocol (TCP or UDP) is specified in the transport header of the *DataRequest*.

RTSPDataChannel messages shall use the standard *TmNSDataMessage* structure and mechanisms as specified in <u>Chapter 24</u>.

Upon receipt of a valid SETUP request, an *RTSPDataSource* shall open the *RTSPDataChannel* socket.

Upon receipt of a valid PLAY request, an *RTSPDataSource* shall attempt to transmit requested data to the *RTSPDataChannel* socket.

Upon receipt of a TEARDOWN request, an *RTSPDataSource* shall close the *RTSPDataChannel* socket.

After receiving the TEARDOWN response, an *RTSPDataSink* shall close the *RTSPDataChannel* socket.



Handling data loss on a *DataChannel* is not addressed by this standard.

26.4.2.1 TCP-Based RTSPDataChannel

Prior to issuing a SETUP request, an *RTSPDataSink* shall open the *RTSPDataChannel* socket. The *RTSPDataSink* shall execute a listen on the socket and optionally obtain an ephemeral TCP port number (which would be included in the transport header).

Upon receipt of a SETUP request, an *RTSPDataSource* shall execute a connect on the socket (the SETUP request's transport header contains the transport protocol information).

26.4.2.2 End of Data Indication

When the *RTSPDataSource* is ready to close the *RTSPDataChannel*, it shall deliver an End of Data Indicator to the *RTSPDataSink*.

The *RTSPDataSource* may set the **EndOfDataFlag** in the *TmNSDataMessageHeader* of the last *TmNSDataMessage* prior to sending the last *TmNSDataMessage* to the *RTSPDataSink*. Alternatively, or if no *TmNSDataMessages* have been sent, the *RTSPDataSource* shall deliver a *TmNSDataMessage* with no *TmNSDataMessagePayload* and the following values in the *TmNSDataMessageHeader*:

- Set MessageFlags to 16'h0001, which sets only the EndOfDataFlag
- Set MessageDefinitionID to 32'd0.
- Set MessageDefinitionSequenceNumber to 32'd0.
- Set MessageLength to 32'd24.
- Set MessageTimestamp to 64'd0.

26.4.3 Reliability Critical (RC) Delivery Protocol

The RC Delivery Protocol is the *TmNS*-specific application-level method of delivering *TmNSDataMessages* via TCP.



The RC Delivery Protocol section and all related subsections specify how to deliver *TmNSDataMessages* when reliability of data delivery is more important than low latency or high throughput.

26.4.3.1 RC Delivery Protocol Data Channel (RCDataChannel)

RCDataSources and *RCDataSinks* shall support the *RTSPDataChannel* as defined in Subsection <u>26.4.2</u>.

RCDataSources shall transport *TmNSDataMessages* to the *RCDataSink*'s IP address and the destination port specified in the transport header.

26.4.3.2 RC Delivery Protocol Control Channel (RCControlChannel)

RCDataSources and *RCDataSinks* shall exchange control commands and parameters using the *RTSPControlChannel*, as defined in Subsection <u>26.4.1</u>. This section specifies additional constraints on using the *RTSPControlChannel* as the *RCControlChannel*.

The RTSP transport header shall specify TCP, which shall be used for the transport of *TmNSDataMessages* on the *RCDataChannel*.

A *DataRequest* from an *RCDataSink* shall use at least one of the following three request types as specified in Subsection 26.4.1.5:

- MessageDefinitionID request;
- PackageDefinitionID request;
- MeasurementID request.

26.4.4 Request-Defined Data Channel

This section is a placeholder for future growth.

26.5 *TmNSDataMessage* Transfer Rules

DataSources and *DataSinks* shall comply with the standard *TmNSDataMessage* structure and mechanisms, as specified in <u>Chapter 24</u>. *DataSources* shall adhere to the following *TmNSDataMessage* transfer rules.

- 1. Multiple sequences of *TmNSDataMessages* that contain different *MessageDefinitionIDs* may be sent to the same multicast or unicast destination address.
- Multiple DataSources shall not send TmNSDataMessages with the same MessageDefinitionID to the same destination address unless the multiple DataSources synchronize the incrementing of the MessageSequenceNumber field in accordance with the sequence number convention specified in Subsection <u>26.5.1</u>.
- 3. Replicated *TmNSDataMessages* may be sent to multiple destination addresses provided rule 2 above is not violated.



When adding *Packages* to the acquisition *TmNSDataMessage* payload, a *DataSource* should use a mechanism taking the minimum of "maximum message size" and "maximum elapsed time" variables to determine when to send a complete *TmNSDataMessage* of sampled data.

26.5.1 Sequence Numbering Convention

Each *TmNSDataMessageHeader* contains a **MessageSequenceNumber** field whose value increments by one for each *TmNSDataMessage* instance in a sequence of *TmNSDataMessages*. The **MessageSequenceNumber** value shall wrap to zero after $2^{32} - 1$. The wrapping of the **MessageSequenceNumber** value to zero shall not indicate a loss.

For *DataSources* generating *TmNSDataMessages*, **MessageSequenceNumber** values are assigned on a per-*MessageDefinitionID* basis.

The **MessageSequenceNumber** value shall not repeat consecutively or be generated out of order for a particular sequence of *TmNSDataMessages*, including when two or more *DataSources* generate *TmNSDataMessages* with the same *MessageDefinitionID*.

The **MessageSequenceNumber** field for a *TmNSDataMessage* sequence shall be set to zero upon one of the following:

- The power-up or reset of the *NetworkNode* generating the corresponding *TmNSDataMessage* sequence;
- The configuration, reconfiguration, or reset of the *TmNSApp* generating the corresponding *TmNSDataMessage* sequence;
- The instantiation of a Request-Defined *DataChannel* generating the corresponding *TmNSDataMessage* sequence.

26.5.2 Timestamp Convention

The **MessageTimestamp** value of a given *TmNSDataMessage* shall be no earlier than all of the acquisition times of *MeasurementData* samples in the previous *TmNSDataMessage* instance in the sequence of *TmNSDataMessages*. See Subsection <u>26.5.1</u> for the description of a sequence of *TmNSDataMessages*.

26.5.3 <u>TmNSDataMessage Fragmentation</u>

TmNSDataMessages support being broken up into multiple fragments. The **MessageFragmentationFlags** of the *TmNSDataMessageHeader* identify how to reconstruct a full *TmNSDataMessage*. All fragments of a *TmNSDataMessage* shall include the same value for the **MessageTimestamp** and **MessageFlags** fields in their *TmNSDataMessageHeader* with the following exception for the **MessageFragmentationFlags** bits:

- The first fragment shall set the **MessageFragmentationFlags** bits to "2'b01" (*TmNSDataMessage* with the first fragment);
- Each middle fragment shall set the **MessageFragmentationFlags** bits to "2'b10" (*TmNSDataMessage* with a middle fragment);
- The last fragment shall set the **MessageFragmentationFlags** bits to "2'b11" (*TmNSDataMessage* with the last fragment).

Each fragment's **MessageSequenceNumber** field value shall follow the sequence numbering convention as described in Subsection 26.5.1.

26.5.4 Generating TmNSDataMessages from Other TmNSDataMessages Convention

DataSources that combine data from multiple *TmNSDataMessages* into a new *TmNSDataMessage* shall bitwise-OR the following *DataSource*-specific **MessageFlags** from the original *TmNSDataMessages* to form the resultant *DataSource*-specific **MessageFlags**:

DataSourceHealthFlag

DataSourceTimeLockFlag

DataSourceAcquiredDataFlag

Any **ApplicationDefinedFields** in the transferred *TmNSDataMessages* shall indicate conditions on the *DataSource* delivering the *TmNSDataMessages*, not the original *DataSource* (the **ApplicationDefinedFields** from the original *TmNSDataMessages* are discarded).

APPENDIX 26-A

Citations

Internet Engineering Task Force. "Hypertext Transfer Protocol – HTTP/1.1." RFC 2068. Obsoleted by RFC 2616. January 1997. Retrieved 3 July 2019. Available at <u>https://datatracker.ietf.org/doc/rfc2068/</u>.

—. "Real Time Streaming Protocol (RTSP)." RFC 2326. Obsoleted by RFC 7826. April 1998. Retrieved 3 July 2019. Available at <u>https://datatracker.ietf.org/doc/rfc2326/</u>.

**** END OF CHAPTER 26 ****